# **Sound and District Primary School** (URN: 111074) **Key stage 2**

This is revised data for 2018/19.

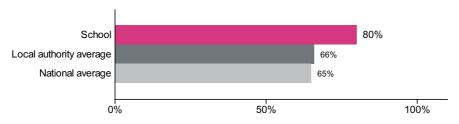
## Progress in reading, writing and maths

Reading	Writing	Maths
Number of pupils = 13	Number of pupils = 13	Number of pupils = 13
Pupils with adjusted scores = 0	Pupils with adjusted scores = 0	Pupils with adjusted scores = 0
Average -0.02	Average -2.68	Average 0.30
Confidence interval	Confidence interval	Confidence interval

### Reading, writing and maths combined

#### Percentage of pupils achieving the expected standard or higher

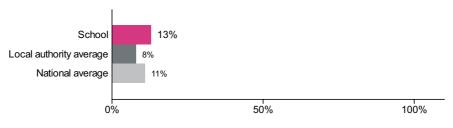
Number of pupils = 15



Percentage achieving the expected standard or higher

#### Percentage of pupils achieving the higher standard

Number of pupils = 15

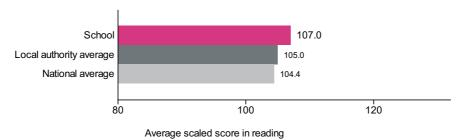


Percentage achieving the higher standard

## Average scaled score in:

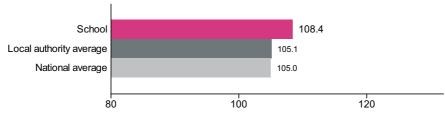
### Reading

Number of pupils = 15



#### **Maths**

Number of pupils = 15



Average scaled score in maths