

Safeguarding in our school


Report by Sound's Safeguarding and Attendance officers



We went round the school looking at things which are there to keep us safe in school.

We have made some suggestions as to how things could be even better.

We all agreed that we feel safe in school.



# Who would we speak to if we were worried?

We can all name people we would speak to if we were worried about something:

• School Staff (teaching assistants, teachers, staff in the office and the Head)

• Our friends • People at home

Miss R Wade

Mrs K McAdle Teaching Assistant Mrs A Coleman Teaching Assistant







Miss M Davies Teaching Assistant





What helps us to speak to someone in school?

- They listen to us
- They are friendly
- They are nice
- They are funny
- They help us to sort out problems
- They teach us about keeping safe on the internet



## Other places to get support and help

- There are posters in school with people we can speak to
- We had a talk from someone from the NSPCC
- There are posters about keeping safe online

#### Suggestions

#### Invite in the NSPCC again

# Make sure there are safeguarding posters like these in every class



UNACCEPTABLE BEHAVIOUR WILL NOT BE TOLERATED IN SOUND & DISTRICT PRIMARY SCHOOL AND WILL BE REPORTED TO CHESHIRE EAST COUNCIL.








SPERATION ENCOMPASS



Cheshire Constabulary What Safeguarding information is there for the adults in school and our parents ?

#### Question

### Do all parents go to the doors to see the postersif not where else could they be put?



## How is our school kept secure?

- Push buttons and keypads on all the doors to the outside
- Fences around the school playground
- Signposts to show people where they need to go
- Padlocks on the gates
- Buzzers for visitors to press
- The back gate has a padlock and a buzzer to get attention from someone in the office so people can't just wander in

#### Question

Are the signposts all pointing in the right directions?

#### How are we kept safe from fire?





- Clear "Fire equipment" signs and alarm buttons
- Lots of signs showing us which way to go in case of a fire
- Electrical equipment has stickers on to show it has been safety checked
- There are fire extinguishers; they have stickers on with dates to show they have been checked



#### Question

### Do we need a fire practice with our new Reception Class now being in school?



## How are we looked after?

- Posters remind us to wash our hands properly
- Lists of the First Aiders displayed around school
- A defibrillator in the main office
- First Aid bags in classrooms and the main office

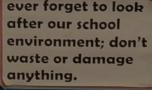
#### And finally

eek to listen carefully; we don't interrupt.



perate with honesty; we don't cover up the truth.

Se gentleness at all times; we don't hurt others or their feelings.



ever forget to look



edicate ourselves to

## Thank you for listening in our assembly

